


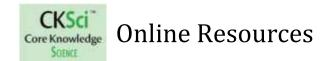
Modeling Earth's Systems

Click on each lesson to access its online resources. Page numbers refer to pages in the Teacher Guide. Some links provide access to files created by the Core Knowledge Foundation, including PDF documents that you can download and view with the appropriate software (such as Adobe Reader).

	About This Unit
Part A	Lesson 1
rarerr	<u>Lesson 2</u>
	<u>Lesson 3</u>
	Lesson 4
	<u>Lesson 5</u>
	<u>Lesson 6</u>
Part B	Lesson 7
	Lesson 8
	Lesson 9
	Lesson 10
	Lesson 11
	Lesson 12
Unit Review	<u>UR Lesson</u>
&	Culminating
Assessment	<u>Resources</u>
	<u>Teacher</u> <u>Resources</u>



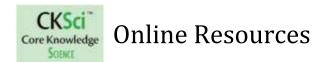
Extend and customize this unit using the **CKSci Additional Activities**



About This Unit

Page	Resource Links
1	 Note to Teachers and Curriculum Planners The learning progressions of Disciplinary Core Ideas offer guidance regarding the scope and sequence of learning about Earth's Systems in the elementary grades and beyond: ESS2.C The Roles of Water in Earth's Surface Processes ESS2.A: Earth Materials and Systems Learn more about these core ideas and their related content by reading the corresponding section of A Framework for K-12 Science Education. See also the Teachers Resources section of this guide.
2	Notes to Core Knowledge Teachers: 2019 Core Knowledge Science Sequence for this unit: Domain—Modeling Earth's Systems CKSci correlations to the 2010 Core Knowledge Sequence— GRADE 3 GRADE 4 GRADE 5
3	This unit has been informed by the following Next Generation Science Standards (NGSS) Performance Expectations: Topic—5. Earth's Systems 5-ESS2-1 5-ESS2-2
14	Resources for Effective and Safe Classroom Activities
15	Materials Supply List: Grade 5 Unit 3 Modeling Earth's Systems
17	Pacing Guides for CKSci Grades 3–5

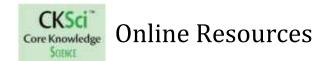
← <u>Table of Contents</u> <u>Next Lesson</u> →



Part A: SPHERES OF THE EARTH Lesson 1

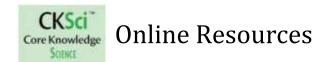
Page	Resource Links
23	Performance Expectation: • 5-ESS2-1 • Evidence Statements for 5-ESS2-1
	Disciplinary Core Idea: ESS2.A Earth Materials and Systems • From the Framework: pg. 179–182
	 Crosscutting Concept: Systems and System Models From the Framework: pg. 91–94
	Science and Engineering Practice: <i>Developing and Using Models</i> • From the <i>Framework</i> : pg. 56-59
26	[VIDEO] <u>Earth from space</u>

← <u>Table of Contents</u> <u>Next Lesson</u> →



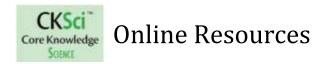
Page	Resource Links
28	Performance Expectation: • <u>5-ESS2-2</u> • <u>Evidence Statements</u> for 5-ESS2-2
	Disciplinary Core Idea: ESS2.C <i>The Roles of</i> Water in Earth's Surface Processes • From the Framework: pg. 184–186
	Crosscutting Concept: <i>Scale, Proportion, and Quantity</i> • From the <i>Framework</i> : pg. 89–91
	Crosscutting Concept: <i>Systems and System Models</i> • From the <i>Framework</i> : pg. 91–94
	Science and Engineering Practice: <i>Using Mathematics and Computational Thinking</i> • From the <i>Framework</i> : pg. 64-67
29, 31	[web link]Google Earth

← <u>Table of Contents</u> <u>Next Lesson</u> →



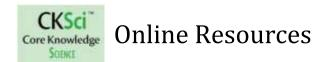
Page	Resource Links
36	Performance Expectation: • 5-ESS2-2 • Evidence Statements for 5-ESS2-2
	Disciplinary Core Idea: ESS2.C <i>The Roles of</i> Water in Earth's Surface Processes • From the Framework: pg. 184–186
	Crosscutting Concept: <i>Scale, Proportion, and Quantity</i> • From the <i>Framework</i> : pg. 89–91
	Science and Engineering Practice: <i>Using Mathematics and Computational Thinking</i> • From the <i>Framework</i> : pg. 64-67
	Science and Engineering Practice: <i>Developing and Using Models</i> • From the <i>Framework</i> : pg. 56-59

← <u>Table of Contents</u> Next Lesson →




Page	Resource Links
41	Disciplinary Core Idea: ESS2.A <i>Earth Materials and Systems</i> • From the <i>Framework</i> : pg. 179–182
	 Crosscutting Concept: Systems and System Models From the Framework: pg. 91–94
	• From the <i>Framework</i> : pg. 89–91
	Science and Engineering Practice: <i>Developing and Using Models</i> • From the <i>Framework:</i> pg. 56-59
42	[VIDEO]Eruption of Kilauea
45	[WEBLINK] <u>Volcano world</u>

← <u>Table of Contents</u> <u>Next Lesson</u> →




Page	Resource Links
48	Disciplinary Core Idea: ESS2.A Earth Materials and Systems
	 From the Framework: pg. 179–182
	Crosscutting Concept: Systems and System ModelsFrom the Framework:pg. 91–94
	Crosscutting Concept: <i>Scale, Proportion, and Quantity</i>
	 From the Framework: pg. 89-91
	Science and Engineering Practice: Developing and Using Models
	From the Framework:pg. 56-59

← <u>Table of Contents</u> Next Lesson →



Page	Resource Links
54	Disciplinary Core Idea: ESS2.A Earth Materials and Systems • From the Framework: pg. 179–182
	 Crosscutting Concept: Systems and System Models From the Framework: pg. 91–94
	Science and Engineering Practice: <i>Developing and Using Models</i>
	 From the Framework: pg. 56-59
58	[weblink]World biome mapTerrestrial biomes

← <u>Table of Contents</u> <u>Next Lesson</u> →



Part B: MODELING EARTH'S SYTEMS Lesson 7


Page	Resource Links
63	Disciplinary Core Idea: ESS2.A Earth Materials and Systems • From the Framework: pg. 179–182
	 Crosscutting Concept: Systems and System Models From the Framework: pg. 91–94
	Science and Engineering Practice: <i>Developing and Using Models</i> • From the <i>Framework</i> : pg. 56-59
65	[VIDEO] <u>Landslide</u>
66	[VIDEO]Volcanic eruption
67-68	[WEBLINK options] • Gorilla diorama • Girl with donkey diorama • Water cycle diagram • Flowchart • Organization chart • Venn diagram • Graph

← <u>Table of Contents</u> <u>Next Lesson</u> →




Page	Resource Links
70	Disciplinary Core Idea: ESS2.A Earth Materials and Systems
	• From the <i>Framework</i> : pg. 179–182
	Crosscutting Concept: Systems and System Models
	 From the Framework: pg. 91–94
	Science and Engineering Practice: Developing and Using Models
	From the <i>Framework:</i>pg. 56-59

← <u>Table of Contents</u> <u>Next Lesson</u> →



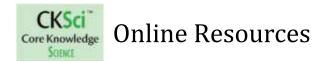
Page	Resource Links
76	Disciplinary Core Idea: ESS2.A Earth Materials and Systems • From the Framework: pg. 179–182
	Crosscutting Concept: <i>Systems and System Models</i> • From the <i>Framework</i> : pg. 91−94
	Science and Engineering Practice: Developing and Using Models • From the Framework: pg. 56-59
79	[VIDEO] <u>Time lapse of island formation</u>
81	[web link] <u>Google Earth</u>

← <u>Table of Contents</u> Next Lesson →



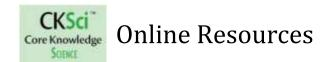
Page	Resource Links
83	Disciplinary Core Idea: ESS2.A Earth Materials and Systems
	• From the <i>Framework</i> : pg. 179–182
	Crosscutting Concept: Systems and System Models
	 From the Framework: pg. 91–94
	Science and Engineering Practice: Developing and Using Models
	From the <i>Framework</i>: pg. 56-59

← <u>Table of Contents</u> <u>Next Lesson</u> →



Page	Resource Links
89	Disciplinary Core Idea: ESS2.A Earth Materials and Systems
	From the Framework: pg. 179–182
	Crosscutting Concept: Systems and System Models
	 From the Framework: pg. 91–94
	Science and Engineering Practice: Developing and Using Models
	From the <i>Framework:</i>pg. 56-59
93	[VIDEO]Parrotfish feeding on coral

← <u>Table of Contents</u> <u>Next Lesson</u> →



Resource Links
Disciplinary Core Idea: ESS2.A Earth Materials and Systems • From the Framework: pg. 179–182
 Crosscutting Concept: Systems and System Models From the Framework: pg. 91–94
Science and Engineering Practice: Developing and Using Models
 From the Framework: pg. 56-59
 [WEBLINK OPTIONS] National Geographic PBS Learning Brittanica National Science Foundation-Geosciences National Science Foundation-Biological Sciences National Oceanic and Atmospheric Administration Smithsonian

← <u>Table of Contents</u> <u>Unit Review Lesson</u> →



Unit Review and Assessment

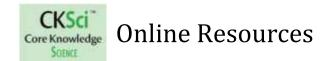
UR Lesson

Page	Resource Links
102	Performance Expectation: • <u>5-ESS2-1</u> • <u>Evidence Statements</u> for 5-ESS2-1
	Performance Expectation: • <u>5-ESS2-2</u> • <u>Evidence Statements</u> for 5-ESS2-2
104	[VIDEO]Kepler telescope findings
105	[WEBLINK]Kepler mission timeline
106	 [WEBLINK options] Ocean biome in Biosphere 2 Biosphere 2 documentary Kepler end of mission TESS

Culminating Unit Assessment

Page	Resource Links
158	Unit Assessment: Teacher Evaluation Guide

← <u>Table of Contents</u> <u>Teacher Resources</u> →



Teacher Resources

Page	Resource Links
10	Resources for Effective & Safe Classroom Activities (also, see below re: page 116)
11	Materials Supply List: Grade 5 Unit 3 Modeling Earth's Systems
108	Activity Pages Answer Key
110	Unit Assessment: Teacher Evaluation Guide
116	Safety in the Science Classroom: NSTA Safety Resources Safety Resources for Elementary Teachers
	Teacher Guide Appendices:
	 Appendix A – Glossary Appendix B – Safety for Activities Appendix C – Strategies for Acquiring Materials Appendix D – Advance Preparation Appendix E – Unexpected Activity Results

← <u>Table of Contents</u>